Real Estate Research

June 2023



The Performance of Green Offices at a Time of Price Correction

Do green premiums hold up in a downturn?

IN A NUTSHELL

- -ESG-certified offices have been shown to let at premium rents and sell at relatively high capital values. Whether these premiums hold up in a time of price correction is now being tested.
- Initial evidence suggests that London offices with a high level of certification have seen growth in sales premiums since the onset of the Ukraine war. Premiums are also holding up for the top two levels of certification for German offices, with offices with a mediocre level of certification failing to achieve any premium.
- Evidence from Paris is more mixed. This may be because existing sales premiums were higher before the current crisis, or because a greater number of accredited offices are situated in higher vacancy submarkets.
- Existing regulation requires high energy performance from new office buildings and minimum energy performance standards are only going up. The likely result is an accentuation of green building premiums and a widening of existing discounts for less efficient buildings.

The outperformance of ESG-certified buildings¹ has been well documented. We distilled the findings of this literature in our 'Office Green Premium Review' paper last year, which found an average rent premium ranging between 4% and 8% and a sales premium ranging between 8% and 22% for ESG-certified offices. Since then, other studies have been published that support these findings. CBRE estimated a 6% rental premium for certified office buildings in Europe², and JLL found a near 12% rental and 20% capital value premium based on investment deals in central London during 2017 and 2021.³

Now that we are in a period of price correction, we ask in this paper, how resilient are these office buildings during a downturn? Will the rental and capital value premiums evaporate when both investors and occupiers are more price sensitive? Or will they continue to hold their worth?

Are accredited offices holding their value for investors?

In the years (2007-10) around the Global Financial Crisis, analysis of certified offices in the United States showed that green premiums

¹ In this paper 'ESG accredited/certified', 'green' or 'sustainable' refers to offices which have a BREEAM, LEED, HQE or DGNB rating. The scope does not encompass other ratings such as WELL or Fitwell as these certifications are limited in focus. Other certifications which are prevalent elsewhere in the world have also been excluded, being less common in Europe.

² CBRE, November 2022

³ JLL, January 2023

The brand DWS represents DWS Group GmbH & Co. KGaA and any of its subsidiaries, such as DWS Distributors, Inc., which offers investment products, or DWS Investment Management Americas, Inc. and RREEF America L.L.C., which offer advisory services. There may be references in this document which do not yet reflect the DWS Brand.

Please note certain information in this presentation constitutes forward-looking statements. Due to various risks, uncertainties and assumptions made in our analysis, actual events or results or the actual performance of the markets covered by this presentation report may differ materially from those described. The information herein reflects our current views only, is subject to change, and is not intended to be promissory or relied upon by the reader. There can be no certainty that events will turn out as we have opined herein.

Marketing Material. In EMEA for Professional Clients (MiFID Directive 2014/65/EU Annex II) only; no distribution to private/retail customers. In Switzerland for Qualified Investors (art. 10 Para. 3 of the Swiss Federal Collective Investment Schemes Act (CISA)). In APAC and LatAm, for institutional investors only. In Australia and New Zealand for Wholesale Investors only. In the Americas for Institutional Client and Registered Rep use only, not for public viewing or distribution. In Israel for Qualified Clients (Israeli Regulation of Investment Advice, Investment Marketing and Portfolio Management Law 5755-1995). For investmenta: This is not an offering of securities or interests in any product. Such securities may be offered or sold in Bermuda only in compliance with the provisions of the Investment Business Act of 2003 of Bermuda which regulates the sale of securities in Bermuda.

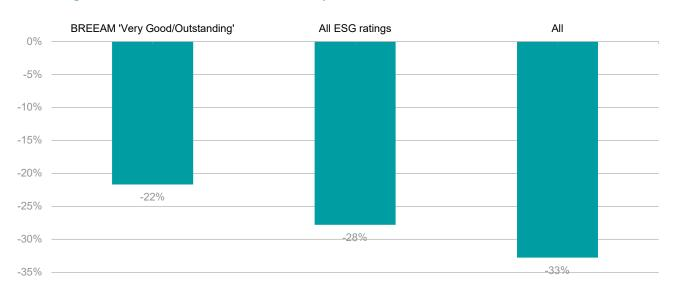
are counter-cyclical as rental premiums widened during downturns⁴.

Fast forward to 2023, and the real estate market is in another downturn, this time precipitated by rising financing costs. There is not yet a large volume of transactional data available since the yield expansion only began in the second half of 2022 and capital markets have been subdued since then. However, conversations with market participants have suggested that both occupiers and investors still value ESG accreditation, often to a greater extent than pre-crisis:

"Despite the small volume of transactions over the past half year, we see office buildings with some form of ESG accreditation trade more easily. Investors increasingly have their own ESG requirements for the buildings they acquire and so the pool of potential buyers for buildings without some form of certification, or without the potential to achieve it, is getting smaller". *Cameron Ramsey, JLL, Director, Capital Markets, EMEA & UK Research & Strategy*

"In the German markets, to be classed as a prime building you need to have some ESG angle to your building. Otherwise, there will be some kind of discount. Properties with poor energy performance are likely to have lower rental income and limited marketability." *Jan Linsin, CBRE, Head of Research Germany*

This story is supported by the albeit limited number of transactions from the last four quarters of investment in Europe. Volumes for offices with a high level of ESG certification have held up better than office volumes overall. Even offices which have achieved a low level of certification remain more liquid than their uncertified counterparts.



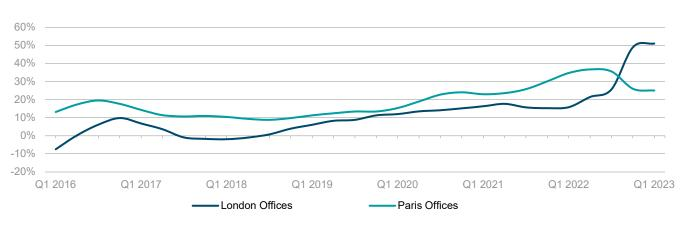
Y-o-Y % change in investment volumes over the last 4Q of European office investment

Source: RCA, May 2023.

A closer look at the most liquid markets in Europe, London and Paris, gives further insight. In London, office buildings with an ESG accreditation have achieved meaningful capital value premiums compared with similar, non-accredited buildings. For example, a recent study from MSCI found this gap quickly widened over the course of 2022 from 15% at the start of the year to over 50% in Q1 2023.⁵

⁴ Das et al., 2011 ⁵ MSCI, November 2022

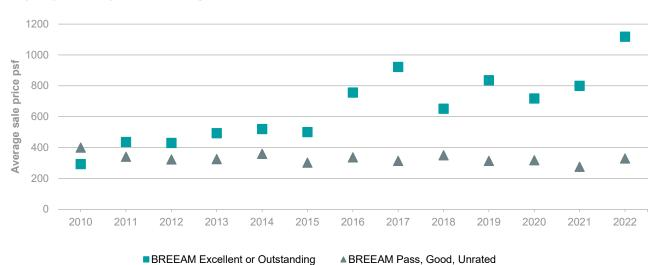
This information is subject to change at any time, based upon economic, market and other considerations and should not be construed as a recommendation. Past performance is not indicative of future returns. Forecasts are not a reliable indicator of future performance. Forecasts are based on assumptions, estimates, opinions, and hypothetical models that may prove to be incorrect. Investments come with risk. The value of an investment can fall as well as rise and your capital may be at risk. You might not get back the amount originally invested at any point in time. Source: DWS International GmbH.





Source: MSCI, May 2023.

CoStar analysis provided further support, comparing sale prices for buildings which had BREEAM 'Excellent' or 'Outstanding' certifications with unrated or BREEAM 'Pass' or 'Good' offices,⁶ and showed a clear increase in green sales premium in 2016-2021 compared to 2011-2015, and a further increase in 2022. And while the true green sales price premium might be lower when controlled for variables such as building age, size, tenant(s), submarket and micro location, the direction of travel was visibly evident.



Price per square foot spread between highest and lowest ESG rated London offices

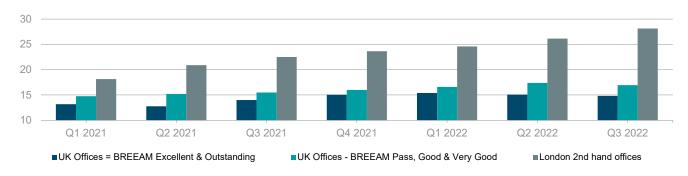
Source: CoStar; November 2022.

According to this analysis, offices with the highest BREEAM certifications also achieve shorter void periods compared to lower BREEAM rated and unrated, second-hand offices. UK offices with a BREEAM 'Excellent' or 'Outstanding' rating are on the market for an average of two months less than offices with a BREEAM 'Pass', 'Good' or 'Very Good' rating. This figure increases to nine months relative to unrated and second-hand offices.

⁶ CoStar, Green Street, November 2022

This information is subject to change at any time, based upon economic, market and other considerations and should not be construed as a recommendation. Past performance is not indicative of future returns. Forecasts are not a reliable indicator of future performance. Forecasts are based on assumptions, estimates, opinions, and hypothetical models that may prove to be incorrect. Investments come with risk. The value of an investment can fall as well as rise and your capital may be at risk. You might not get back the amount originally invested at any point in time. Source: DWS International GmbH.

Average void periods by certification



Source: CoStar, November 2022; CBRE, December 2022.

In Paris, we see different dynamics to London:

"We clearly see occupier demand favour 'greener' buildings. Low availability in central Paris means that small surfaces in unaccredited buildings can also attract a tenant but for larger surfaces tenants really look for good environmental credentials." Virginie Walckenaer, DWS, Head of Real Estate, France and Belux

MSCI's analysis shows that the price gap between accredited and non-accredited buildings in Paris has been above 20% since 2020, rising to over 30% in 2022 before returning to the mid-20s this year. As central Paris has such constrained vacancy, uncertified offices can command competitive rents. At the same time, markets such as La Défense have a large number of certified buildings simultaneously available, pulling down the rents they can individually achieve.

The current sales premium for accredited offices can be explained by several interlinked factors:

- Minimum Energy Efficiency Standard (MEES) regulations are tightening. In the UK in April of this year, commercial buildings with an EPC rating of E or below will no longer be marketable for occupiers or investors. The UK government anticipates MEES to increase to EPC B by 2030, and is currently consulting on proposals to deliver this policy. In Paris, the Décret Tertiaire is requiring energy use intensity in commercial buildings to halve by 2040 compared to benchmark levels, a stretching goal for the office sector.⁷
- 2. Occupier demand for accredited buildings is high and growing. Over the past 6 years, the number of London occupiers signing up to Science Based Targets for lowering their carbon emissions has grown at a rate of 48% annually. ⁸ The evidence of the strength of demand lies not only in rental premiums of up to 12% for BREEAM 'Outstanding' rated offices but in shorter voids for certified assets as described earlier.⁹
- Market expectation is that a prime building will be accredited. BREEAM 'Excellent' is the now most common level of achievement for office refurbishments, with 36% of office refurbishments reaching BREEAM 'Outstanding'.¹⁰ The City of London Corporation imposes planning conditions requiring offices to receive a minimum rating of BREEAM 'Excellent'.¹¹
- 4. Institutional investor appetite for accredited buildings in London is strong. A 2019 survey of global real estate investors found that 93% of investors now include sustainability criteria in investment decision making.¹² This is fuelled by the need of asset managers and other financial markets participants to disclose how ESG factors are integrated into decision making under the Sustainable Finance Disclosure Regulations (SFDR). Acquiring certified offices is a clear way to demonstrate commitment to ESG goals.

⁷ JLL, February 2023

⁸ JLL, 2022

⁹ Knight Frank, September 2021

¹⁰ JLL, February 2023

¹¹ City of London, April 2020

^{12 &#}x27;Global ESG Real Estate Investment Survey', United Nations Environment Programme Finance Initiative (UNEP FI), REALPAC and Bentall Kennedy, March 2019

This information is subject to change at any time, based upon economic, market and other considerations and should not be construed as a recommendation. Past performance is not indicative of future returns. Forecasts are not a reliable indicator of future performance. Forecasts are based on assumptions, estimates, opinions, and hypothetical models that may prove to be incorrect. Investments come with risk. The value of an investment can fall as well as rise and your capital may be at risk. You might not get back the amount originally invested at any point in time. Source: DWS International GmbH.

What's happening in debt markets?

Given the change in financing costs is a key driver of the current market dynamics, it is important to consider how lenders are weighing ESG accreditation in their decision-making. While there is little empirical evidence at present, market participants are clear that lenders are employing a highly selective approach in the current environment.

"Lenders are employing a very selective approach in the current environment. ESG certification is often required to show lenders there is lower risk of obsolescence and higher liquidity at exit." Nicolas Deyon, DWS, Head of Real Estate Debt Transactions

In this risk-off climate, certified buildings have real advantage, being perceived lower risk from a regulatory, occupier, and liquidity perspective. Therefore, the pool of willing lenders for non-accredited buildings has narrowed in significantly recent months, sometimes resulting in failure to attract financing altogether because of poor ESG performance. At the same time, certified offices appeal to a growing pool of capital focused specifically on green buildings.

As financing becomes more challenging to secure, we are seeing ESG loans becoming more common in commercial real estate. These provide an opportunity for borrowers to negotiate ESG-linked margin ratchets into their lending agreements to secure lower financing costs upon achieving certain ESG-linked KPIs. ING's development of a \$33m Green Incentive Loan with a view to incentivizing pursuing green certification is a key example.¹³

What next?

Current and future regulation will enforce an improvement in the performance of all office stock. The main piece of regulation in the pipeline is the 2023 update to the Energy Performance of Buildings Directive (EPBD), which states that more harmonised Minimum Energy Performance Standards (MEES) will be set at EU level and proposes that non-residential buildings must be brought up to at least EPC class F by 2027 and at least class E by 2030.¹⁴ What we have observed in the UK and Netherlands, where MEES are already in place, is a marked shift in take-up towards higher rated buildings leaving a trail of vacant obsolete stock. Both markets have seen an increase in office conversions.

In future, value premiums are likely to be derived from actual energy consumption, not from theoretical energy performance. While most EPCs in Europe measure theoretical energy use, there is little correlation between EPC ratings and actual energy performance.¹⁵ EPC ratings therefore risk guiding investors towards hitting regulatory EPC targets but missing the point of the legislation: to reduce carbon emissions. The UK government is now proposing to move the current EPC system to one based on the Australian NABERS rating scheme, which is much more linked to energy performance, and we may see similar moves on the Continent. CRREM, an EU-funded tool developed to indicate when assets will fall short of required energy efficiency standards to allow the EU to decarbonize the building sector by 2050, is moving in a similar direction. These shifts should help align regulation and the tools for enforcing it with actual carbon emission reduction targets.

Conclusion

The strong relative performance of accredited offices in the London and Paris office markets indicates that rental and capital value green premiums could be resilient through the current property downcycle. Regulatory, occupier, and investor-related pressures will most probably continue to work together to maintain the premiums for certified offices we observe today. However, over time, green premiums may erode as new standards become more widespread, resulting in a brown discount. Hence, now is a critical juncture for brown to green conversions.

¹³ ESG Today, June 2021

¹⁴ Energy Performance of Buildings Directive, March 2023

¹⁵ UK Government, March 2021

This information is subject to change at any time, based upon economic, market and other considerations and should not be construed as a recommendation. Past performance is not indicative of future returns. Forecasts are not a reliable indicator of future performance. Forecasts are based on assumptions, estimates, opinions, and hypothetical models that may prove to be incorrect. Investments come with risk. The value of an investment can fall as well as rise and your capital may be at risk. You might not get back the amount originally invested at any point in time. Source: DWS International GmbH.

Real Estate Research Team

Office Locations

Chicago

222 South Riverside Plaza 34th Floor Chicago IL 60606-1901 United States Tel: +1 312 537 7000

Frankfurt Mainzer Landstrasse 11-17 60329 Frankfurt am Main Germany Tel: +49 69 71909 0

London

Winchester House 1 Great Winchester Street London EC2N 2DB United Kingdom Tel: +44 20 754 58000

New York

875 Third Avenue 26th Floor New York NY 10022-6225 United States Tel: +1 212 454 3414

San Francisco

101 California Street 24th Floor San Francisco CA 94111 United States Tel: +1 415 781 3300

Singapore

One Raffles Quay South Tower 20th Floor Singapore 048583 Tel: +65 6538 7011

Tokyo

Sanno Park Tower 2-11-1 Nagata-cho Chiyoda-Ku 18th Floor Tokyo Japan Tel: +81 3 5156 6000

Teams

Global

Kevin White, CFA Global Co-Head of Real Estate Research Simon Wallace Global Co-Head of Real Estate Research

Americas

Brooks Wells Head of Research, Americas

Ross Adams Industrial Research

Europe

Ruben Bos, CFA Head of Real Estate Investment Strategy, Europe

Siena Golan Property Market Research

Carsten Lieser Property Market Research

Asia Pacific

Koichiro Obu Head of Real Estate Research, Asia Pacific

Hyunwoo Kim Property Market Research Liliana Diaconu, CFA Office Research

Sharim Sohail Property Market Research

Tom Francis Property Market Research

Rosie Hunt Property Market Research

Martin Lippmann Head of Real Estate Research, Europe

Natasha Lee Property Market Research

Seng-Hong Teng Property Market Research

This information is subject to change at any time, based upon economic, market and other considerations and should not be construed as a recommendation. Past performance is not indicative of future returns. Forecasts are not a reliable indicator of future performance. Forecasts are based on assumptions, estimates, opinions, and hypothetical models that may prove to be incorrect. Investments come with risk. The value of an investment can fall as well as rise and your capital may be at risk. You might not get back the amount originally invested at any point in time. Source: DWS International GmbH.

AUTHORS



Ruben Bos, CFA Head of Real Estate Investment Strategy, Europe



Siena Golan Property Market Research

This information is subject to change at any time, based upon economic, market and other considerations and should not be construed as a recommendation. Past performance is not indicative of future returns. Forecasts are not a reliable indicator of future performance. Forecasts are based on assumptions, estimates, opinions, and hypothetical models that may prove to be incorrect. Investments come with risk. The value of an investment can fall as well as rise and your capital may be at risk. You might not get back the amount originally invested at any point in time. Source: DWS International GmbH.

Important information

For North America:

The brand DWS represents DWS Group GmbH & Co. KGaA and any of its subsidiaries, such as DWS Distributors, Inc., which offers investment products, or DWS Investment Management Americas, Inc. and RREEF America L.L.C., which offer advisory services.

This material was prepared without regard to the specific objectives, financial situation or needs of any particular person who may receive it. It is intended for informational purposes only. It does not constitute investment advice, a recommendation, an offer, solicitation, the basis for any contract to purchase or sell any security or other instrument, or for DWS or its affiliates to enter into or arrange any type of transaction as a consequence of any information contained herein. Neither DWS nor any of its affiliates gives any warranty as to the accuracy, reliability or completeness of information which is contained in this document. Except insofar as liability under any statute cannot be excluded, no member of the DWS, the Issuer or any office, employee or associate of them accepts any liability (whether arising in contract, in tort or negligence or otherwise) for any error or omission in this document or for any resulting loss or damage whether direct, indirect, consequential or otherwise suffered by the recipient of this document or any offere person.

The views expressed in this document constitute DWS Group's judgment at the time of issue and are subject to change. This document is only for professional investors. This document was prepared without regard to the specific objectives, financial situation or needs of any particular person who may receive it. No further distribution is allowed without prior written consent of the Issuer.

Investments are subject to risk, including market fluctuations, regulatory change, possible delays in repayment and loss of income and principal invested. The value of investments can fall as well as rise and you might not get back the amount originally invested at any point in time.

An investment in real assets involves a high degree of risk, including possible loss of principal amount invested, and is suitable only for sophisticated investors who can bear such losses. The value of shares/ units and their derived income may fall or rise.

War, terrorism, sanctions, economic uncertainty, trade disputes, public health crises and related geopolitical events have led, and, in the future, may lead to significant disruptions in US and world economies and markets, which may lead to increased market volatility and may have significant adverse effects on the fund and its investments.

For Investors in Canada. No securities commission or similar authority in Canada has reviewed or in any way passed upon this document or the merits of the securities described herein and any representation to the contrary is an offence. This document is intended for discussion purposes only and does not create any legally binding obligations on the part of DWS Group. Without limitation, this document does not constitute an offer, an invitation to offer or a recommendation to enter into any transaction. When making an investment decision, you should rely solely on the final documentation relating to the transaction you are considering, and not the document contained herein. DWS Group is not acting as your financial adviser or in any other fiduciary capacity with respect to any transaction presented to you. Any transaction(s) or products(s) mentioned herein may not be appropriate for all investors and before entering into any transaction you should take steps to ensure that you fully understand such transaction(s) and have made an independent assessment of the appropriateness of the transaction(s) in the light of your own objectives and circumstances, including the possible risks and benefits of entering into such transaction. You should also consider seeking advice from your own advisers in making this assessment. If you decide to enter into a transaction with DWS Group, you dos on in reliance on your own idvigement. The information contained in this document is based on material we believe to be reliable; however, we do not represent that it is accurate, current, complete, or error free. Assumptions, estimates, and opinions contained in this document tan any projected results will be achieved. Past performance is not a guarantee of fluture results. The distribution of this document and availability of these products and services in certain jurisdictions may be restricted by law. You may not distribute this document and are subject to change without notice. Any projections are based on a number of assumptions as

For EMEA, APAC & LATAM:

DWS is the brand name of DWS Group GmbH & Co. KGaA and its subsidiaries under which they do business. The DWS legal entities offering products or services are specified in the relevant documentation. DWS, through DWS Group GmbH & Co. KGaA, its affiliated companies and its officers and employees (collectively "DWS") are communicating this document in good faith and on the following basis.

This document is for information/discussion purposes only and does not constitute an offer, recommendation, or solicitation to conclude a transaction and should not be treated as investment advice.

This document is intended to be a marketing communication, not a financial analysis. Accordingly, it may not comply with legal obligations requiring the impartiality of financial analysis or prohibiting trading prior to the publication of a financial analysis.

This document contains forward looking statements. Forward looking statements include, but are not limited to assumptions, estimates, projections, opinions, models, and hypothetical performance analysis. No representation or warranty is made by DWS as to the reasonableness or completeness of such forward looking statements. Past performance is no guarantee of future results.

The information contained in this document is obtained from sources believed to be reliable. DWS does not guarantee the accuracy, completeness, or fairness of such information. All third-party data is copyrighted by and proprietary to the provider. DWS has no obligation to update, modify or amend this document or to otherwise notify the recipient in the event that any matter stated herein, or any opinion, projection, forecast, or estimate set forth herein, changes or subsequently becomes inaccurate.

Investments are subject to various risks. Detailed information on risks is contained in the relevant offering documents.

No liability for any error or omission is accepted by DWS. Opinions and estimates may be changed without notice and involve a number of assumptions which may not prove valid. DWS does not give taxation or legal advice.

This document may not be reproduced or circulated without DWS's written authority.

This document is not directed to, or intended for distribution to or use by, any person or entity who is a citizen or resident of or located in any locality, state, country, or other jurisdiction, including the United States, where such distribution, publication, availability, or use would be contrary to law or regulation or which would subject DWS to any registration or licensing requirement within such jurisdiction not currently met within such jurisdiction. Persons into whose possession this document may come are required to inform themselves of, and to observe, such restrictions.

© 2023 DWS International GmbH

Issued in the UK by DWS Investments UK Limited which is authorised and regulated by the Financial Conduct Authority (Reference number 429806). © 2023 DWS Investments UK Limited

In Hong Kong, this document is issued by DWS Investments Hong Kong Limited and the content of this document has not been reviewed by the Securities and Futures Commission. © 2023 DWS Investments Hong Kong Limited

In Singapore, this document is issued by DWS Investments Singapore Limited and the content of this document has not been reviewed by the Monetary Authority of Singapore. © 2023 DWS Investments Singapore Limited

- ____ shows the structure singapore confided

In Australia, this document is issued by DWS Investments Australia Limited (ABN: 52 074 599 401) (AFSL 499640) and the content of this document has not been reviewed by the Australian Securities Investment Commission.

© 2023 DWS Investments Australia Limited

For investors in Bermuda: This is not an offering of securities or interests in any product. Such securities may be offered or sold in Bermuda only in compliance with the provisions of the Investment Business Act of 2003 of Bermuda which regulates the sale of securities in Bermuda. Additionally, non-Bermudian persons (including companies) may not carry on or engage in any trade or business in Bermuda unless such persons are permitted to do so under applicable Bermuda legislation.

For investors in Taiwan: This document is distributed to professional investors only and not others. Investing involves risk. The value of an investment and the income from it will fluctuate and investors may not get back the principal invested. Past performance is not indicative of future performance. This is a marketing communication. It is for informational purposes only. This document does not constitute investment advice or a recommendation to buy, sell or hold any security and shall not be deemed an offer to sell or a solicitation of an offer to buy any security. The views and opinions expressed herein, which are subject to change without notice, are those of the issuer or its affiliated companies at the time of publication. Certain data used are derived from various sources believed to be reliable, but the accuracy or completeness of the data is not guaranteed, and no liability is assumed for any direct or consequential losses arising from their use. The duplication, publication, extraction, or transmission of the contents, irrespective of the form, is not permitted.

© 2023 DWS Group GmbH & Co. KGaA. All rights reserved. (6/23) 096385_1