Weekly commentary Feb. 10, 2020

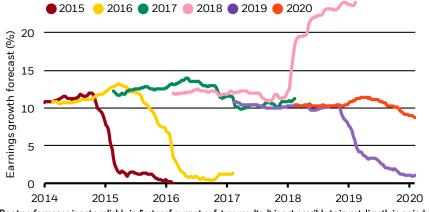
U.S. equities: we are still neutral

- We expect U.S. equities to perform in line with global markets this year, even after they have held steady during recent risk selloffs.
- We see global growth edging higher in 2020, though a broader pickup may be delayed due to the impact from the coronavirus outbreak.
- This week's German fourth-quarter GDP data may indicate the economy had slipped into recession.

Annual paths of U.S. earnings forecast changes, 2015-2020

Market performance since early December has been a story of two phases: Emerging market (EM) equities had rallied and U.S. equities moved in line with global equities until the coronavirus outbreak in late January, reinforcing views in our <u>2020 Global Outlook</u>. Since then, U.S. equities have outperformed and EM equities have stumbled. We see the former pattern reasserting itself over the next 6-12 months as growth recovers – and retain our neutral call on U.S. equities.

Chart of the week



Past performance is not a reliable indicator of current or future results. It is not possible to invest directly in an index. Sources: BlackRock Investment Institute, with data from Refinitiv Datastream, February 2020. Notes: Each year's earnings forecast path is based on analyst estimates on the earnings growth of the S&P 500 Index.

Analyst estimates on U.S. corporate earnings for a given year have often tended to start in the 10%-12% range in recent years. But the paths through each year – and the correlations with equity performance – can vary widely. See the chart above. Earnings forecasts in 2018 climbed throughout the year due to expectations for tax cut benefits, yet the U.S. equity market suffered its biggest annual loss since 2008 – partly due to tightening financial conditions. In 2019, earnings estimates trended lower through the year, but U.S. equities rallied nearly 30% – fueled by easier financial conditions due to the unusual late-cycle dovish pivot by key developed market (DM) central banks. What's in store for 2020? We see economic growth returning as a key market driver and an eventual uptick – even if delayed by the coronavirus impact – supporting positive earnings momentum. Yet rising uncertainty around the U.S. election and profit margin erosion typically seen in the late-cycle periods are likely to weigh on U.S. equity performance, we believe.



Mike Pyle

BlackRock.

Global Chief Investment Strategist – BlackRock Investment Institute



Head of Macro Research – BlackRock Investment Institute



Kurt Reiman

Elga Bartsch

Senior Strategist for North America – BlackRock Investment Institute

Visit <u>BlackRock Investment</u> <u>Institute</u> for insights on global economy, markets, geopolitics and portfolio construction.

BlackRock **Investment** Institute

We remain neutral on the outlook for U.S. equities despite encouraging earnings results. About half of the companies in the S&P 500 Index had reported results as of the end of January, with nearly 70% beating analysts' earnings estimates, according to Refinitiv data. This compares favorably to a long-term average of 64.9%. Analysts currently expect U.S. earnings to grow about 9% in 2020, a hair lower than the typical range for the start of the year. Yet we see that as an ambitious goal given potential for rising wages and other cost increases to further compress corporate margins. Our analysis of U.S. corporate profit margins over the stages of the business cycle since 1965 showed that profit margins have tended to contract in late-cycle periods. High earnings expectations, combined with these late-cycle dynamics and more attractive valuations in other regions, set a high bar for sustained U.S. outperformance.

Rising political uncertainty around November's U.S. election is another reason for caution on U.S. equities. Last week's lowa Democratic caucuses – with their failures to produce timely results or to winnow down a crowded field – offered a taste of the potential for a highly volatile and noisy nine months ahead. A wide range of potential policy outcomes – in areas such as trade and tariffs, taxation, drug pricing, and regulation of energy and technology – could lead companies to defer spending plans and alter business models. This could heighten market volatility compared to recent years.

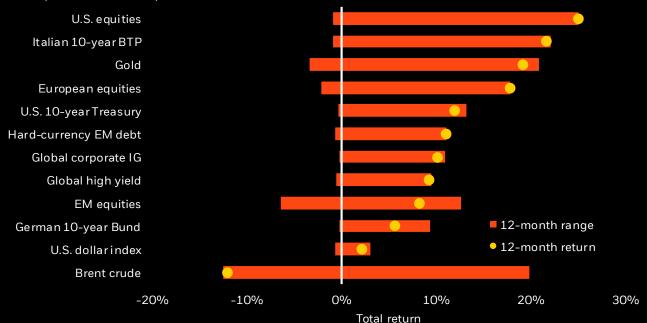
The bottom line: We stick to our view that global growth will edge higher in 2020 but expect the pickup to be delayed. U.S. equities could outperform on any further growth scares triggered by the coronavirus outbreak, given their quality bias and perceived resilience. But we remain neutral on U.S. equities, given elevated political uncertainties and the risk to margins. Overall, we stand by our moderate pro-risk stance, and expect an eventual growth pickup to support cyclical equity markets such as EM and Japan. Within U.S. equities we favor quality companies with above average return on equity, low leverage and strong cash flow.

Market backdrop

Positive corporate earnings have limited equity losses triggered by worries about the coronavirus outbreak in China and its potential economic impact. Moderating trade tensions and still accommodative financial conditions are supportive of growth. We are likely to see renewed weakness in global manufacturing weakness due to the virus impact in upcoming data. A broader growth pickup may be delayed, with the virus impact likely concentrated in the first half of the year. The ongoing U.S. Democratic Party primaries are unlikely to produce a clear leading presidential candidate any time soon, underscoring rising political uncertainties.

Assets in review

Selected asset performance in the past 12 months



Past performance is not a reliable indicator of current or future results. It is not possible to invest directly in an index. Sources: BlackRock Investment Institute, with data from Refinitiv Datastream, February 2020. Notes: The two ends of the bars show the lowest and highest returns over the last 12 months, and the dots represent returns compared to 12 months earlier. Emerging market (EM), high yield and global corporate investment grade (IG) returns are denominated in U.S. dollars and the rest in local currencies. Indexes or prices used are: spot Brent crude, MSCI USA Index, the ICE U.S. Dollar Index (DXY), MSCI Europe Index, Bank of America Merrill Lynch Global Boad Corporate Index, Bank of America Merrill Lynch Global High Yield Index, Datastream 10-year benchmark government bond (U.S., German and Italy), MSCI Emerging Markets Index, spot gold and J.P. Morgan EMBI index.

FOR PUBLIC DISTRIBUTION IN THE US, HONG KONG, SINGAPORE AND AUSTRALIA. FOR INSTITUTIONAL, PROFESSIONAL, QUALIFIED INVESTORS AND QUALIFIED CLIENTS IN OTHER PERMITTED COUNTRIES.

Macro insights

The coronavirus outbreak in China has sent jitters across financial markets, sparking a risk-off response and a raft of downgrades to the economic outlook. We believe it is too soon to gauge how activity will be affected, whether through production or sentiment. Yet the turnaround in growth momentum that had been developing through the end of 2019 will likely get postponed.

The macro impact is primarily driven by the response to the outbreak, not the virus itself. Historical comparisons with specific episodes such as SARS can only go so far. The Chinese economy has changed dramatically since 2003. It now makes up one-fifth of global GDP, as shown on the right. China's integration into global value chains is much deeper today than it was 17 years ago. While the effects of any disruption might be disinflationary for China as a drop-off in demand dominates, the adverse shock to global production could push up prices in other economies.

Investment themes

1 Growth edges up

- We stick to our view that global growth will edge higher thanks to easier financial conditions, limiting recession risks.
- The growth mix should eventually shift as manufacturing recovers from coronavirus disruptions. We already see firming in interest rate-sensitive sectors, such as housing.
- We believe the U.S. and China have strong incentives to maintain the pause on their trade conflict after agreeing to a limited "phase 1" trade deal, reflected in China cutting tariffs on U.S. products last week, though there may be more turbulence. The U.S. adopted a revised North American trade pact. Both steps should allow global trading activity some breathing space, but U.S. protectionist measures could shift to Europe.
- We see greater uncertainty about China's economic outlook and the potential policy response due to the coronavirus outbreak. We expect a limited global impact but are monitoring for evidence of broader disruptions.
- Our macro regime work puts the business cycle in a slowdown regime but we could see a shift to a risk assetfriendly goldilocks regime or a market unfriendly mild stagflation regime.
- **Market implication**: We maintain a moderate pro-risk stance and see potential for cyclical assets such as Japanese and EM assets to outperform tactically.

2 Policy pause

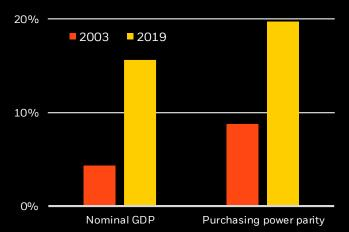
- We see economic fundamentals driving markets in 2020, and less scope for monetary easing and other policy surprises. The lagged effect of monetary policy easing is starting to filter through to economic activity.
- The Federal Reserve has reaffirmed that the bar for further policy easing is high. We believe there is too much focus on the Fed's balance sheet whose role now is primarily about keeping the fed funds rate on target.
- China has eased monetary policy as a first response to cushion the drag from the coronavirus. And emerging market central banks in Asia have cut rates to counter the expected hit.
- The policy debate is set to zoom in on a potential shift from monetary to fiscal stimulus. Any fiscal support in 2020 is likely to come from outside the U.S.: notably in Japan, as well as EM ex-China. We see greater focus on the role fiscal policy might play depending on the outcome of the U.S. election.
- The bottom line: We see little chance of meaningful fiscal stimulus, but believe even modest shifts toward fiscal easing may have outsized market impact.
- Market implication: Income streams are crucial in a slow-growth, low-rate world. We like EM and high yield debt.

3 Rethinking resilience

- Our preference for U.S. Treasuries and Treasury inflation-protected securities worked as portfolio resilience during the recent virus-related equity volatility. The moves also confirmed that some developed market government bonds, such as German bunds, work less well as diversifiers with yields near levels we consider to be their lower bounds.
- A focus on sustainability can help make portfolios more resilient. A commonly held view is that sustainable investing requires giving up potential returns we don't think that's true.
- A weakening or breakdown of the negative correlation between stocks and bonds could also undermine the portfolio ballast role of government bonds.
- Geopolitical tensions remain high in the Middle East, and we believe markets are underestimating cyber risks ahead of the U.S. election. See our geopolitical risk dashboard.
- **Market implication**: We prefer U.S. Treasuries to lower-yielding peers as portfolio ballast and see a strong case for integrating sustainability into investment processes.

China – then vs. now

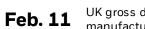
China as proportion of world GDP



Sources: BlackRock Investment Institute, with data from Refinitiv Datastream and the IMF, February 2020. Notes: The chart compares the size of China's economy in nominal and purchasing power parity terms to that of the global economy now and during the SARS outbreak.

Week ahead

Feb. 10 China inflation



UK gross domestic product (GDP) estimate, manufacturing output

Feb. 1	L3	U.S. consumer	price index
--------	----	---------------	-------------

Feb. 14

Flash estimate German, euro area GDP; U.S. retail sales, industrial output, University of Michigan consumer sentiment

Expectations for German economic growth could sour following the slump in the country's industrial output in December - the biggest since 2009. Downward revisions could put the economy into recessionary territory. Our <u>BlackRock Growth GPS</u>, an estimate of where consensus GDP expectations may stand in three months' time, still points to a slight acceleration in Germany, but we caution that the current reading is yet to reflect any potential impact from the coronavirus outbreak.

Directional views

Six to 12-month tactical views on major global assets from a U.S. dollar perspective, February 2020

Asset	Underweight	Neutral	Overweight		
Equities					
	We remain modestly overweight on global equities. With central bank easing and expansion in valuation multiples largely behind us, we expect a growth uptick to take over as a key support. Valuations still look reasonable. An uptick in global manufacturing and trade activity favors a tactical tilt into more cyclical exposures, including EM and Japanese equities.				
Credit					
	We maintain a modest overweight in global credit. The income potential of EM debt — particularly local-currency — looks especially attractive. With the growth uptick picking up the baton in supporting risk assets, we maintain our overweight view on global high yield after the asset class has cheapened. We see global investment grade debt as less attractive due to rich valuations.				
Government bonds	We are overall neutral on global rates. Major central banks are likely to keep policy mostly on hold in the near term, even as growth and inflation firm somewhat. This tilts risks toward a steepening of the yield curve. We prefer shorter maturities in U.S. Treasuries. We like TIPS as we still see rising U.S. wage pressures and potential for supply shocks that could firm inflation beyond expectations.				
Cash	We maintain our neutral position on o support our view on government bon We also see cash as a robust buffer a triggered by a negative supply shock	ds. This is in line wit gainst risks around	h our modest tilt to risk in portfolios. regime shifts, especially those		

Note: This material represents an assessment of the market environment at a specific time and is not intended to be a forecast or guarantee of future results. This information should not be relied upon as investment advice regarding any particular fund, strategy or security.

Granular views

Six to 12-month tactical views on selected assets vs. broad global asset classes by level of conviction, February 2020

	Asset Underweight	Overweight	
	United States		We keep U.S. equities at neutral. Rising uncertainty around the 2020 election and a wide range of policy outcomes may weigh on sentiment and prevent a repeat of outperformance.
Equities	Euro area		We maintain European equities at underweight after a stretch of outperformance – and see greater upside in cyclical exposures elsewhere. Markets look to have fully priced in the ECB's easing.
	Japan		We keep an overweight in Japanese equities. We see this market among those set to benefit most from a global manufacturing recovery and a lull in U.SChina trade tensions.
	Emerging markets		We keep an overweight in EM equities and see them as beneficiaries from the global recovery. EM central banks are likely to stay on their easing paths, supporting growth and equity markets.
	Asia ex-Japan		We hold Asia ex-Japan equities at neutral amid prospects of a growth uptick, even if delayed. We see China's economy eventually recovering from disruptions tied to the coronavirus outbreak.
	Momentum		We maintain momentum as an underweight as valuations appear stretched. The factor has underperformed most other style factors in the second half of 2019.
	Value		We keep value at neutral due to its pro-cyclical nature and prospects for renewed yield curve steepening.
	Minimum volatility		We keep min-vol at neutral. The factor has historically performed well late in the cycle, but the growth uptick causes us to pull back. Valuations still appear expensive versus other factors.
	Quality		We hold quality as an overweight. Valuations have modestly cheapened. The factor has been resilient in late-cycle periods and includes global firms that stand to benefit from improving trade activity.
Fixed Income	U.S. Treasuries		We maintain U.S. Treasuries at neutral, preferring the front end of the curve. This offers shelter from any curve steepening triggered by stronger growth and some insulation against risk asset selloffs.
	Treasury Inflation- Protected Securities		The asset class has rallied amid the coronavirus outbreak, making an entry point less attractive now. We still see potential for higher inflation amid U.S. wage pressures and like TIPS in strategic portfolios.
	German bunds		We remain underweight bunds as they provide little cushion against major risk events, but would not add to our underweight after recent underperformance versus U.S. Treasuries.
	Euro area peripherals		We hold an underweight in euro area peripheral government bonds. We see yields and spreads as insufficient to compensate investors for underappreciated political risks in the region.
	Global investment grade		We keep global investment grade credit as an underweight. Valuations appear rich, and we see low coupon rates making the sector's income relatively unattractive on a risk-adjusted basis.
	Global high yield		We keep global high yield as an overweight, supported by stable monetary policy and the prospect of a growth inflection.
	Emerging market – hard currency		We still like hard-currency EM debt against a backdrop of dovish EM central banks, an improving growth outlook and a stable to somewhat weaker U.S. dollar. We prefer the high-yielders.
	Emerging market – local currency		We hold local-currency EM debt as a high-conviction overweight. Coupons look attractive, and EM currencies could appreciate as DM central banks stick to easy policies.
	Asia fixed income		We maintain Asia fixed income as an overweight. Asian central banks have room to ease policy, and currency stability is a positive. Valuations have become richer, and we prefer up-in-quality exposures.

Note: Views are from a U.S. dollar perspective. This material represents an assessment of the market environment at a specific time and is not intended to be a forecast or guarantee of future results. This information should not be relied upon as investment advice regarding any particular fund, strategy or se curity.

FOR PUBLIC DISTRIBUTION IN THE US., HONG KONG, SINGAPORE AND AUSTRALIA. FOR INSTITUTIONAL, PROFESSIONAL, QUALIFIED INVESTORS AND QUALIFIED CLIENTS IN OTHER PERMITTED COUNTRIES.

BlackRock Investment Institute

The <u>BlackRock Investment Institute</u> (BII) leverages the firm's expertise and generates proprietary research to provide insights on the global economy, markets, geopolitics and long-term asset allocation – all to help our clients and portfolio managers navigate financial markets. BII offers strategic and tactical market views, publications and digital tools that are underpinned by proprietary research.

General Disclosure: This material is not intended to be relied upon as a forecast, research or investment advice, and is not a recommendation, offer or solicitation to buy or sell any securities or to adopt any investment strategy. The opinions expressed are as of Feb. 10, 2020 and may change. The information and opinions are derived from proprietary and non-proprietary sources deemed by BlackRock to be reliable, are not necessarily all-inclusive and are not guaranteed as to accuracy. As such, no warranty of accuracy or reliability is given and no responsibility arising in any other way for errors and omissions (including responsibility to any person by reason of negligence) is accepted by BlackRock, its officers, employees or agents. This material may contain 'forward looking' information that is not purely historical in nature. Such information may include, among other things, projections and forecasts. There is no guarantee that any forecasts made will come to pass. Reliance upon information in this material is at the sole discretion of the reader.

In the US. and Canada, this material is intended for public distribution. In the UK and outside the EEA: Issued by BlackRock Investment Management (UK) Limited, authorized and regulated by the Financial Conduct Authority. Registered office: 12 Throgmorton Avenue, London, EC2N 2DL Tel: + 44 (0)20 7743 3000. Registered in England and Wales No. 2020394. For your protection telephone calls are usually recorded. BlackRock is a trading name of BlackRock Investment Management (UK) Limited. Please refer to the Financial Conduct Authority website for a list of authorized activities conducted by BlackRock In the event where the United Kingdom leaves the European Union without entering into an arrangement with the European Union which permits firms in the United Kingdom to offer and provide financial services into the European Union ("No Deal Brexit Event"), the issuer of this material is: BlackRock Investment Management (UK) Limited for all outside of the European Economic Area; and BlackRock (Netherlands) BV. for in the European Economic Area, however, prior to a No Deal Brexit Event and where a No Deal Brexit Event does not occur, BlackRock Investment Management (UK) Limited will be the issuer. BlackRock (Netherlands) B.V: Amstelplein 1, 1096 HA, Amsterdam, Tel: 020 - 549 5200, Trade Register No. 17068311. For more information, please see the website: www.blackrock.com. For your protection, telephone calls are usually recorded. BlackRock is a trading name of BlackRock (Netherlands) B.V. In Switzerland, this document is marketing material. This document shall be exclusively made available to, and directed at, qualified investors as defined in the Swiss Collective Investment Schemes Act of 23 June 2006, as amended. For investors in Israel: BlackRock Investment Management (UK) Limited is not licensed under Israel's Regulation of Investment Advice, Investment Marketing and Portfolio Management Law, 5755-1995 (the "Advice Law"), nor does it carry insurance thereunder. In South Africa, please be advised that BlackRock Investment Management (UK) Limited is an authorized financial services provider with the South African Financial Services Board, FSP No. 43288. In the DIFC this material can be distributed in and from the Dubai International Financial Centre (DIFC) by BlackRock Advisors (UK) Limit ed – Dubai Branch which is regulated by the Dubai Financial Services Authority (DFSA). This material is only directed at 'Professional Qients' and no other person should rely upon the information contained within it. In the Kingdom of Saudi Arabia this information is only directed to Exempt Persons, Authorized Persons or Investment Institutions, as defined in the relevant implementing regulations issued by the Capital Markets Authority (CMA). In the United Arab Emirates this material is only intended for -natural Qualified Investor as defined by the Securities and Commodities Authority (SCA) Chairman Decision No. 3/R.M. of 2017 concerning Promoting and Introducing Regulations. Neither the DFSA or any other authority or regulator located in the GCC or MENA region has approved this information. In Singapore, this is issued by BlackRock (Singapore) Limited (Co. registration no. 200010143N). In Hong Kong, this material is issued by BlackRock Asset Management North Asia Limited and has not been reviewed by the Securities and Futures Commission of Hong Kong, In South Korea, this material is for distribution to the Qualified Professional Investors (as defined in the Financial Investment Services and Capital Market Act and its sub-regulations). In Taiwan, independently operated by BlackRock Investment Management (Taiwan) Limited. Address: 28F., No. 100, Songren Rd., Xinyi Dist., Taipei City 110, Taiwan. Tel: (02)23261600. In Japan, this is issued by BlackRock Japan. Co., Ltd. (Financial Instruments Business Operator: The Kanto Regional Financial Bureau. License No375, Association Memberships: Japan Investment Advisers Association, the Investment Trusts Association, Japan, Japan Securities Dealers Association, Type II Financial Instruments Firms Association.) For Professional Investors only (Professional Investor is defined in Financial Instruments and Exchange Act). In Australia, issued by BlackRock Investment Management (Australia) Limited ABN 13 006 165 975 AFSL 230 523 (BIMAL). The material provides general information only and does not take into account your individual objectives, financial situation, needs or circumstances. In China, this material may not be distributed to individuals resident in the People's Republic of China ("PRC", for such purposes, excluding Hong Kong, Macau and Taiwan) or entities registered in the PRC unless such parties have received all the required PRC government approvals to participate in any investment or receive any investment advisory or investment management services. For Other APAC Countries, this material is issued for Institutional Investors only (or professional/sophisticated /qualified investors, as such term may apply in local jurisdictions) and does not constitute investment advice or an offer or solicitation to purchase or sell in any securities, BlackRock funds or any investment strategy nor shall any securities be offered or sold to any person in any jurisdiction in which an offer, solicitation, purchase or sale would be unlawful under the securities laws of such jurisdiction. In Latin America, for institutional investors and financial intermediaries only (not for public distribution). This material is for educational purposes only and does not constitute investment advice or an offer or solicitation to sell or a solicitation of an offer to buy any shares of any fund or security. If any funds are mentioned or inferred in this material, such funds may not have been registered with the securities regulators of any Latin American country and thus, may not be publicly offered in any such countries. The provision of investment management and investment advisory services is a regulated activity in Mexico thus is subject to strict rules. No securities regulator within Latin America has confirmed the accuracy of any information contained herein.

The information provided here is neither tax nor legal advice. Investors should speak to their tax professional for specificinformation regarding their tax situation. Investment involves risk including possible loss of principal. International investing involves risks, including risks related to foreign currency, limited liquidity, less government regulation, and the possibility of substantial volatility due to adverse political, economic or other developments. These risks are often heightened for investments in emerging/developing markets or smaller capital markets.

© 2020 BlackRock, Inc. All Rights Reserved. BlackRock is a registered trademark of BlackRock, Inc. or its subsidiaries in the United States and elsewhere. All other trademarks are those of their respective owners.

BlackRock.

Not FDIC Insured • May Lose Value • No Bank Guarantee